



EasyChair Instructions for Authors

The submission and review of papers for 5th ICEPUB will be managed through an online conference paper management system called "EasyChair" (www.easychair.org). This system gives you, the author, complete control over your submission. You can upload your full paper and check on the review status of your submission. The submission process requires a full paper submission.

This guide is intended to support authors during the submission process, it has two parts:

1. Set up an account

2. Full paper submission

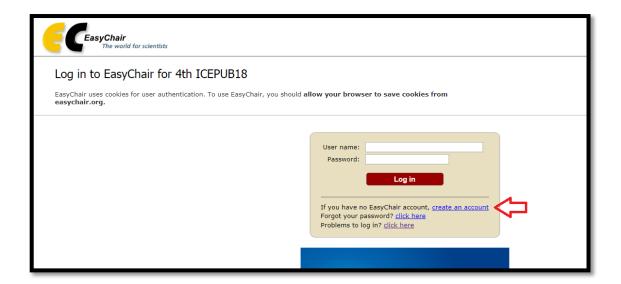
*If you already have an EasyChair account then use your User name and Password to log in. If you need details on how to submit your Paper go to Section 2 (Submitting your Paper/Poster abstract)

Section 1: Set up an Account as an Author

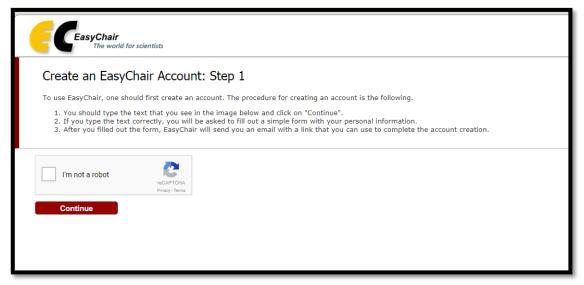
First, go to the:

https://easychair.org/my/conference?conf=the5thicepub19

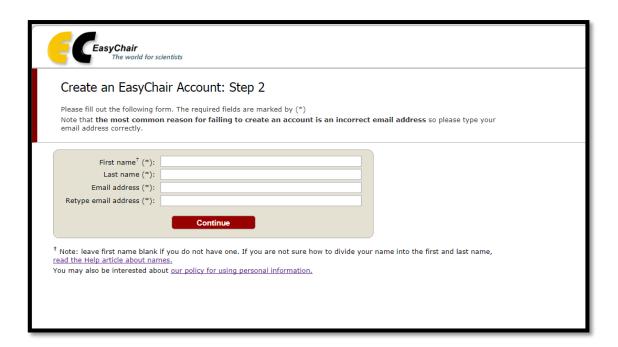
This link will bring up a login page for the 5th ICEPUB, select "create an account" to register an account.



Then fill in the textbox with the distorted words that appear directly above it, and click on "Continue".



Fill in your name and email address and click on Continue



Dear A

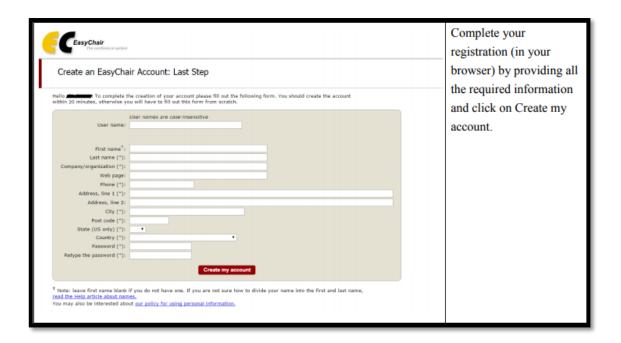
We received a request to create an EasyChair account for you. To create an EasyChair account, please click this link:

https://easychair.org/account/create.cgi?code=G41eENqxeBBUa3z1at9g

Best regards, EasyChair.

Please do not reply to this email. This email address is used only for sending email so you will not receive a response.

You will receive a confirmation email. Click on the link provided in the e-mail to continue your registration.

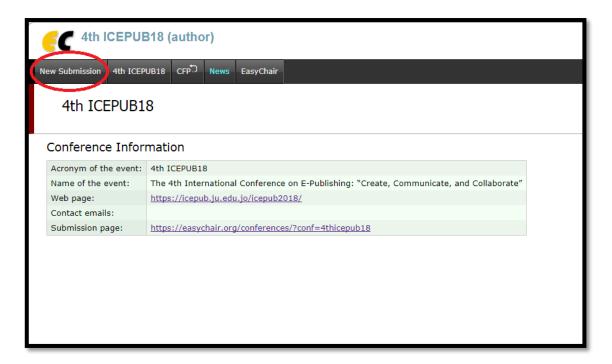


After you have successfully registered, log in to the conference submission system using your User name and Password. The link to the submission system is available through the conference website or here:

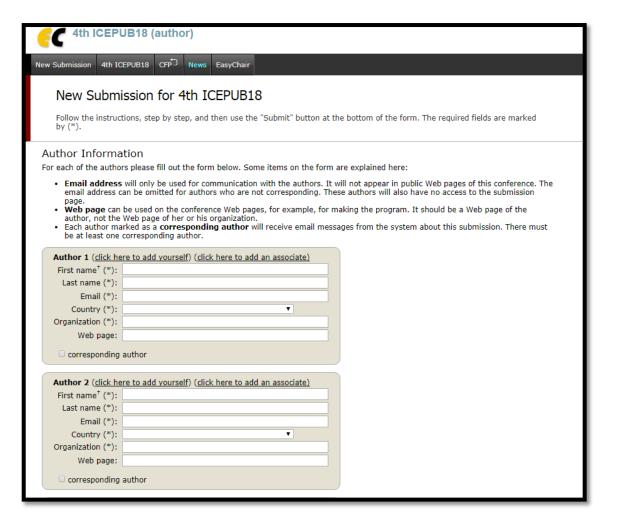
https://easychair.org/my/conference?conf=the5thicepub19

Section 2: Submitting your full paper:

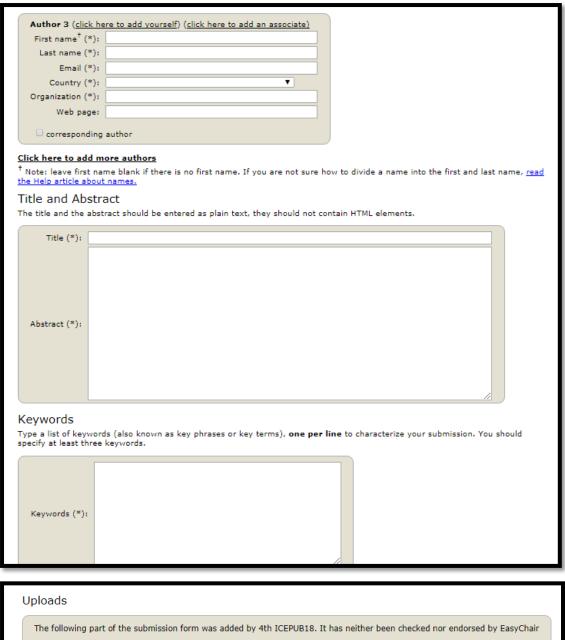
1. From the main menu bar (on the top) choose New Submission.

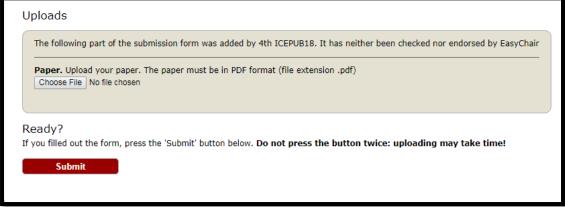


- 2. Follow the instructions and fill in all the requested information.
 - * For filling in author /authors information, you may speed up the process by clicking on "click here to add yourself"
 - * Each author marked as a corresponding author will receive email messages from the system about this submission. There must be at least one corresponding author.

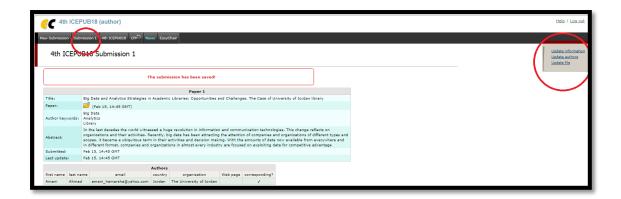


- *Enter the **title** of your paper.
- *Enter 5 keywords in "Keywords (*)" field.
- *Upload your full paper (in PDF) format
- *Click submit





- 3. Now you will see basic information about your submission. You can get back to the page with your submission details anytime by clicking on **Submission1** located in the top-left corner of the main menu bar.
- 4. Updating your submission:
 - -Click on Submission 1
 - -Then use the links on the right side to make changes



• Please email to icepub@ju.edu.jo if you have any questions.